# Nature Play Spaces & Playground Safety Standards

Maryland Nature Play Space Workshop

October 28, 2015



Cheryl Corson, RLA, ASLA, CPSI <u>www.cherylcorson.com</u>

What is a public playground?

What applies & when?

ADA mandatory




F1487-11


F1292


F1951

others



What are we protecting for?





What is a CPSI?

#### **Some Terminology**







"Use Zone" vs. "Fall Height" & "designated play surface"

Head entrapment hazard due to partially bounded opening

# **Major Hazard Types**



Entanglement & Crush/Shear Hazards





**Protrusion Hazards** 

## Safety Standards & Some Typical Nature Play Elements











### **Safety Surfacing Requirements**

Inches	Of	(Loose-Fill Material)	Protects to	Fall Height (feet)
6*		Shredded/recycled rubber		10
9		Sand		4
9		Pea Gravel		5
9		Wood mulch (non-CCA)		7
9		Wood chips		10



Variety of surfacing

Terminology: "Critical Height"



Drainage layer below EWF







Maintenance staff training and hand weeding will be necessary.

Plants are not included in the CPSI's scope of work.

#### **Documentation**

Terminology: "Audit" vs. "Inspection"

Labeling – manufacturer/designer Inventory of elements and parts – designer should provide Signage – age appropriateness, adult supervision recommended

**Determine Routine inspection frequency** 

Designer should write a maintenance document for custom elements

Document inspections, repairs, routine maintenance, accidents

#### **Time for Questions**











