

# **Maryland Forest Service**

# Wildland Fire Program

# **2018 Annual Wildland Fire Report**

<u>Contact:</u> Monte Mitchell State Fire Supervisor 580 Taylor Avenue, E-1 Annapolis, MD 21401 410-260-8503



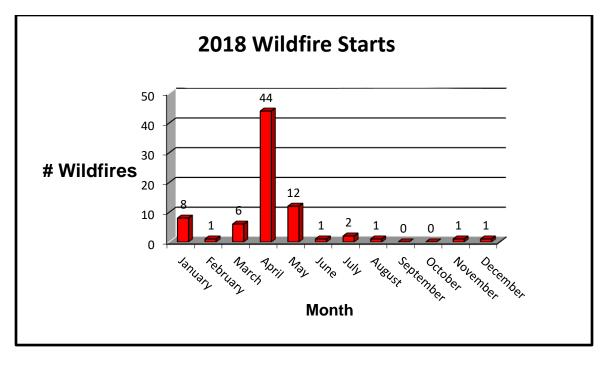
<ol> <li>Area/Region: USDA FS (Region 9) SPF</li> <li>Program: Cooperative Fire Protection</li> </ol>		<b>2. State:</b> Maryland	<b>3. Calendar Year:</b> 2018
		5. Source: Maryland Forest Service	
ITEM (a)	LINE (b)	NUMBER (c)	ACRES (d)
6. Protective status: a. TOTAL ACREAGE PROTECTED	1		3,200,00
7. Wildfires and acres burned by causes;			
a. Lightning	2	3	1
b. Campfire	3	2	1
c. Smoking	4	8	232
d. Debris burning	5	32	57
e. Arson	6	7	15
f. Equipment Use	7	5	11
g. Railroads	8	3	3
h. Children	9	2	3
i. Miscellaneous	10	15	36
j. TOTAL (add lines 7a through 7i)	11	77	359
8. Wildfire and acres burned by size class			
a. Class A - 0.25 acres or less	12	24	3
b. Class B - 0.26 to 9 acres	13	50	103
c. Class C - 10 to 99 acres	14	2	30
d. Class D - 100 to 299 acres	15	1	223
e. Class E - 300 to 999 acres	16	0	0
f. Class F - 1000 to 4999 acres	17	0	0
g. Class G - 5000 acres or more	18	0	0
h. TOTAL (add lines 8a through 8g)	19	77	359

Г

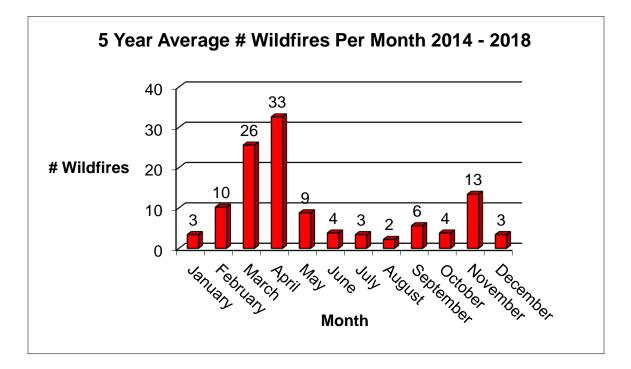
FS-3100-8 (6/90)

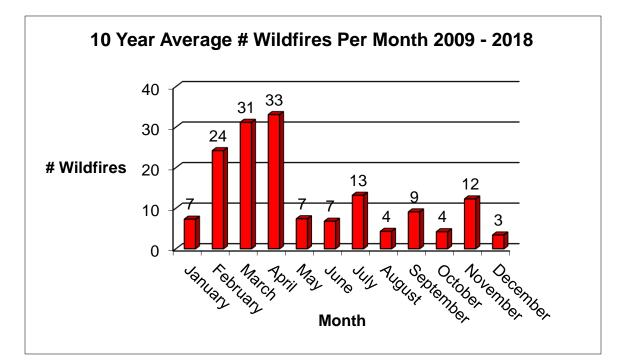
## 2018 Wildfires by Month

	2018			
Month	# Fires	# Acres		
January	8	17.5		
February	1	1.8		
March	6	22.4		
April	44	296.3		
Мау	12	12.8		
June	1	0.2		
July	2	6.6		
August	1	0.9		
September	0	0.0		
October	0	0.0		
November	1	0.1		
December	1	0.1		
Grand Totals	77	358.7		

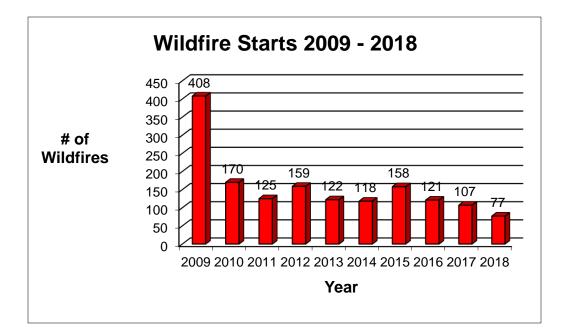


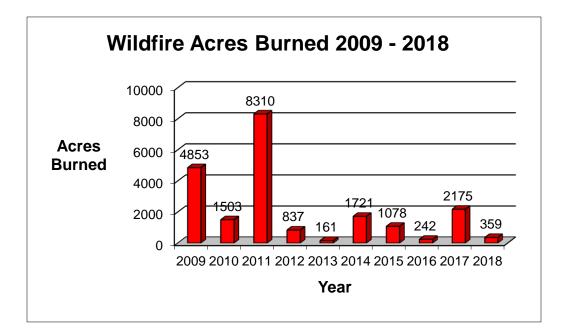
### Average Wildfires by Month



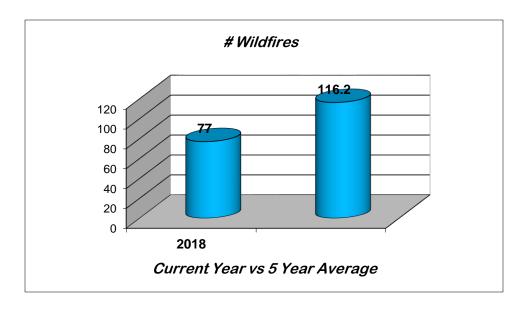


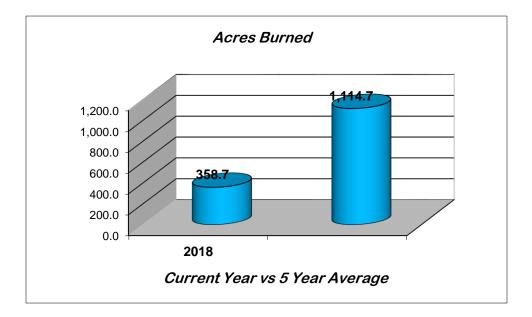
#### Fire Starts & Acres Burned 2009 – 2018



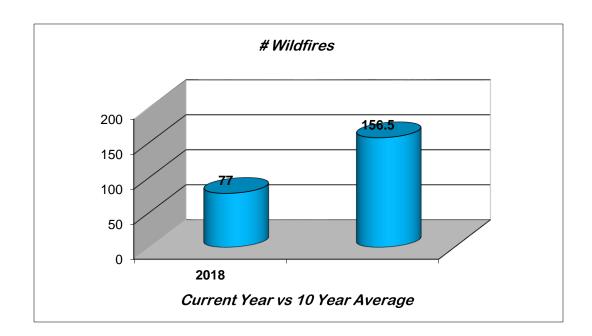


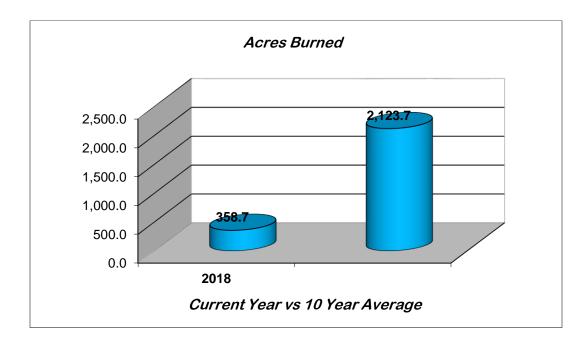
### Current Year vs. 5 Year Average



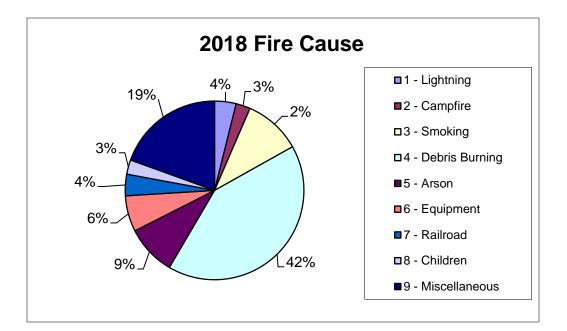


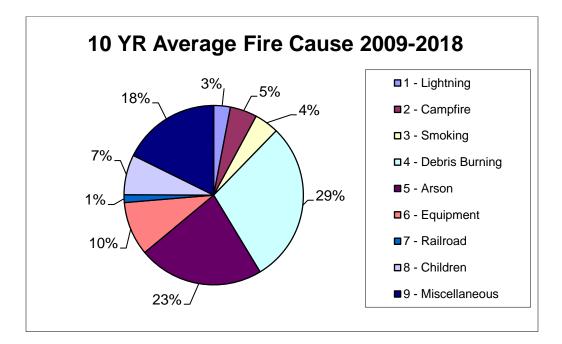
## Current Year vs. 10 Year Average





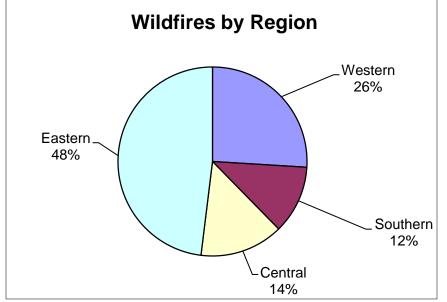
## Wildfire Cause



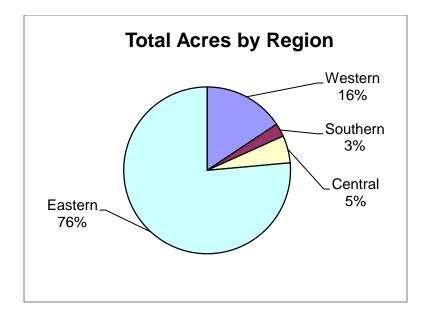


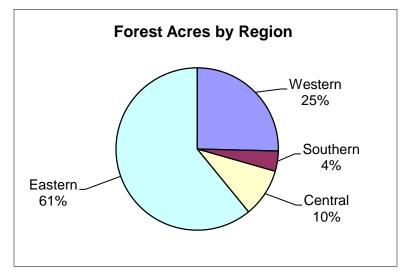
# 2018 Regional Statistics

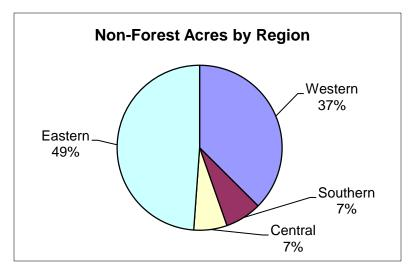
Region	# Fires	Acres Burned
Western	20	56.2
Southern	9	9.3
Central	11	19.0
Eastern	37	274.2
Totals	77	358.7



ACRES BURNED BY REGION				
Region	Forest	Marsh	Non- Forest	Total
Western	44.7	0.0	11.5	56.2
Southern	7.1	0.0	2.2	9.3
Central	17.0	0.0	2.0	19.0
Eastern	107.2	152.0	15.0	274.2
Totals	176.0	152.0	30.7	358.7









## Maryland Forest Service & Cooperators 2018 Prescribed Burns by Region

#### Western

COUNTY	MONTH	FUEL TYPE	ACRES	# OF BURNS
Washington	March	Grass	47.0	2
Allegany	March	Grass	31.0	1
Washington	April	Grass	35.9	12
Washington	April	Grass	42.8	5
Allegany	April	Grass	20.0	4
Frederick	May	Understory	6.8	1
Allegany	May	Slash	3.5	1
Allegany	April	Grass	8.0	2
Sub Total			194.9	28

#### Southern

	MONTH			
COUNTY	MONTH	FUEL TYPE	ACRES	# OF BURNS
Sub Total			0.0	0

COUNTY	MONTH	FUEL TYPE		# OF BURNS
COUNTI	MONTH		ACKES	# OF BURNS
Cecil	March	Grass	9.5	1
Cecil	March	Grass	11.8	1
Cecil	March - April	Grass	32.5	3
Cecil	March	Grass	30.6	2
Cecil	October	Grass	13.0	1
Cecil	December	Grass	36.8	1
Sub Total			134.2	9
Eastern				
COUNTY	MONTH	FUEL TYPE	ACRES	# OF BURNS
Dorchester	January	Marsh	30.0	1
Kent	February	Grass	20.0	1
Kent	March	Grass	32.4	2
Wicomico	March	Grass	30.0	1
Wicomico	March	Understory	66.0	2
Worcester	April	Understory	132.0	2
Wicomico	April	Grass	9.0	1
Caroline	April	Understory	48.0	1
Dorchester	April	Grass	15.0	1
Somerset	March	Grass	8.0	1
Worcester	April	Grass	36.5	2
Kent	March	Grass	9.0	1
Dorchester	May	Understory	143.0	2
Queen Anne's	April	Grass	82.5	1
Wicomico	May	Grass/Slash	61.0	1
Worcester	April	Understory	220.0	1
Worcester	October	Understory	28.0	1
Sub Total			970.4	22

2018 Wildfire Statistics for Wildfire Response by the Department of Natural Resources - Maryland Forest Service

This report does not include all wildfire statistics for the State of Maryland. Statewide statistics are reported by the State Fire Marshal in the Maryland Fire Incident Reporting System (MFIRS)



Larry Hogan, Governor Boyd Rutherford, Lt. Governor



Jeannie Haddaway-Riccio, Acting Secretary Joanne Throwe, Deputy Secretary



Donald VanHassent, Director/State Forester Monte Mitchell, State Fire Supervisor

<u>dnr.maryland.gov</u>

Toll free in Maryland: 877-620-8367 | Out of state call: 410-260-8100 | TTY Users call via the MD Relay 711

The facilities and services of the Maryland Department of Natural Resources are available to all without regard to race, color, religion, sex, sexual orientation, age, national origin or physical or mental disability. This document is available in alternative format upon request from a qualified individual with disability.

Publication # DNR 02-022519-127