

Maryland Forest Service

Wildland Fire Program

2023 Annual Wildland Fire Report

<u>Contact:</u> Chris Robertson State Fire Supervisor 580 Taylor Avenue, E-1 Annapolis, MD 21401 410-260-8503



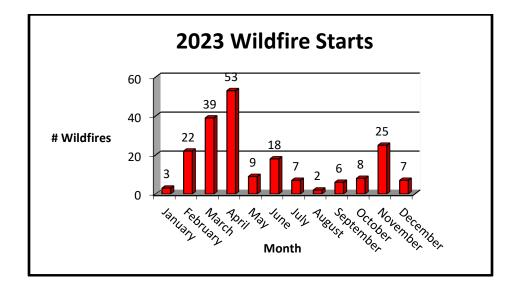
1. Area/Region: USDA FS (Region 9) SPF		2. State: Maryland	3. Calendar Year: 2023	
4. Program: Cooperative Fire Protection		5. Source: Maryland Forest Service		
ITEM (a)	LINE (b)	NUMBER (c)	ACRES (d)	
6. Protective status: a. TOTAL ACREAGE PROTECTED	1		3,200,00	
7. Wildfires and acres burned by causes;				
a. Lightning	2	9	55.6	
b. Campfire	3	11	17.3	
c. Smoking	4	2	1.1	
d. Debris burning	5	71	116.3	
e. Arson	6	51	4157.1	
f. Equipment Use	7	18	16.3	
g. Railroads	8	2	0.6	
h. Children	9	6	4.7	
i. Miscellaneous	10	29	113.8	
j. TOTAL (add lines 7a through 7i)	11	199	4482.8	
8. Wildfire and acres burned by size class				
a. Class A - 0.25 acres or less	12	84	10.0	
b. Class B - 0.26 to 9 acres	13	102	187.8	
c. Class C - 10 to 99 acres	14	9	365.6	
d. Class D - 100 to 299 acres	15	0	0	
e. Class E - 300 to 999 acres	16	3	1327.4	
f. Class F - 1000 to 4999 acres	17	1	2592.0	
g. Class G - 5000 acres or more	18	0	0	
h. TOTAL (add lines 8a through 8g)	19	199	4482.8	

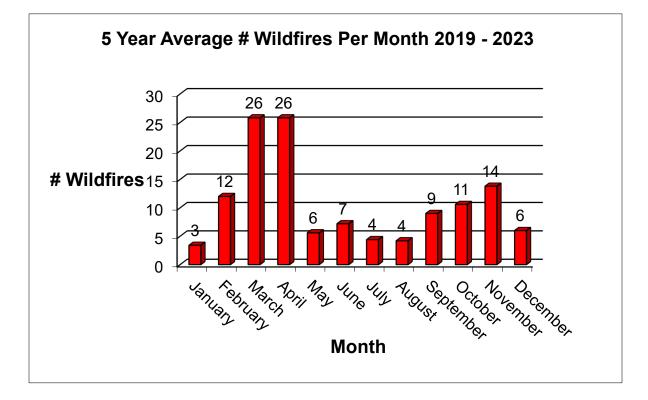
Г

FS-3100-8 (6/90)

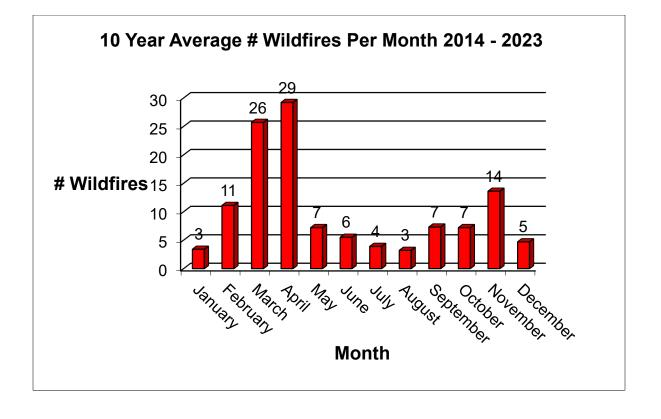
2023 Wildfires by Month

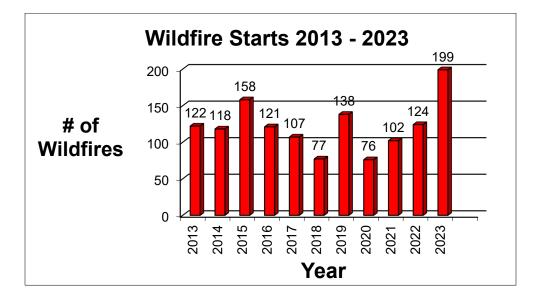
	2023		
Month		Ac Burned	
January	3	4.7	
February	22	3762.3	
March	39	58.3	
April	53	517.7	
Мау	9	10.3	
June	18	14.6	
July	7	52.9	
August	2	0.4	
September	6	6.1	
October	8	38.9	
November	25	13.2	
December	7	3.4	
Grand Totals	199	4482.8	



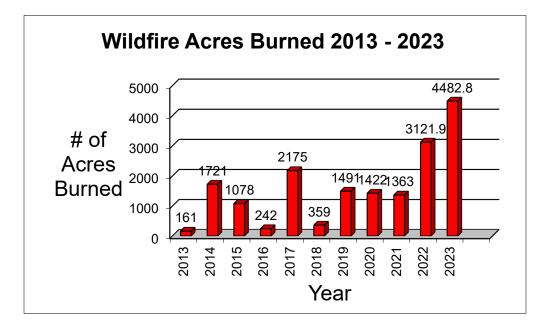


Average Wildfires by Month

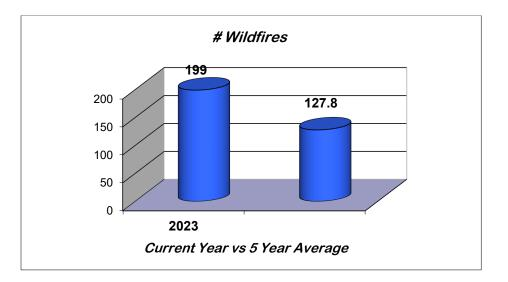


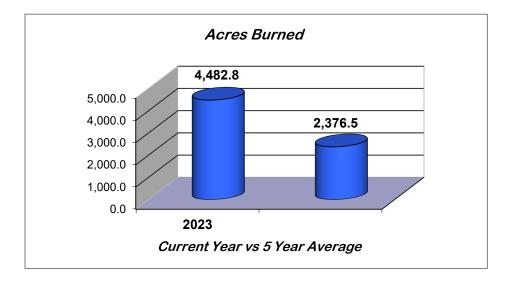


Fire Starts & Acres Burned 2013 – 2023

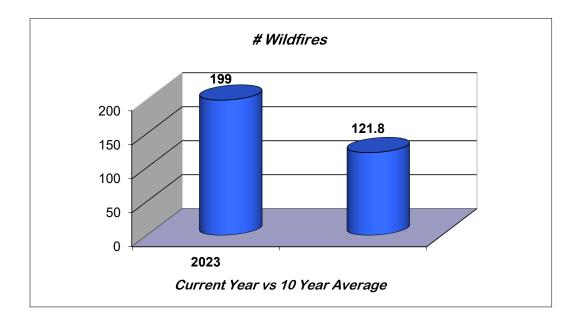


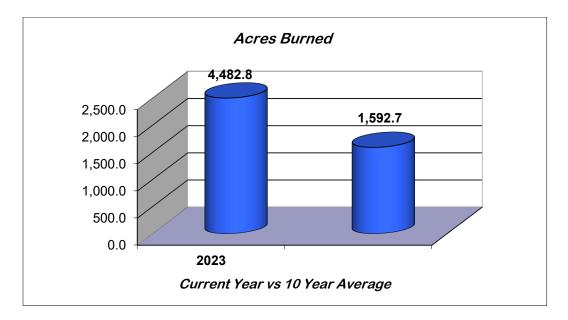
Current Year vs. 5 Year Average



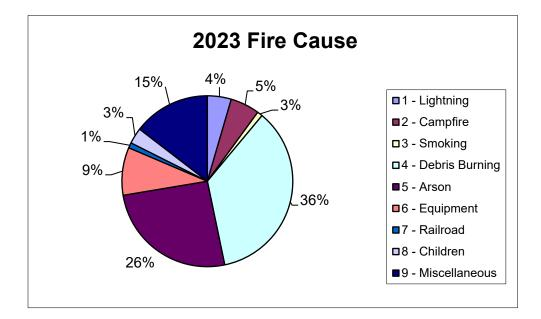


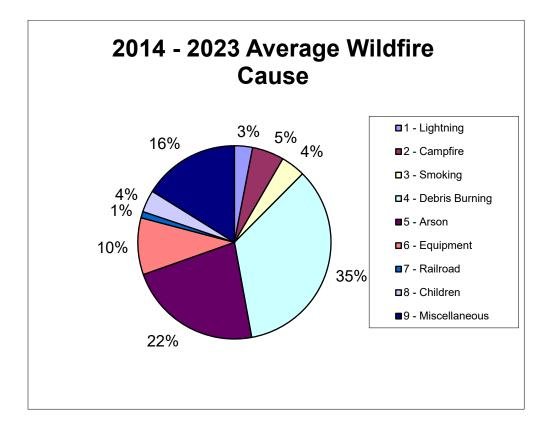
Current Year vs. 10 Year Average





Wildfire Cause

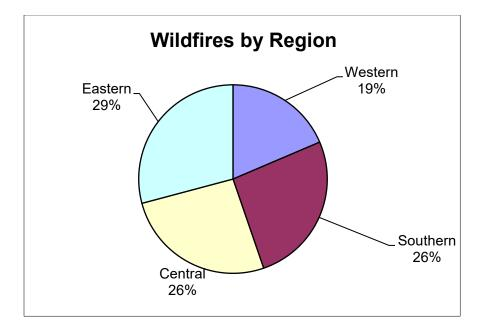


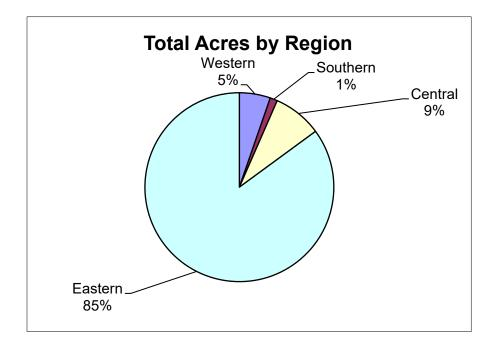


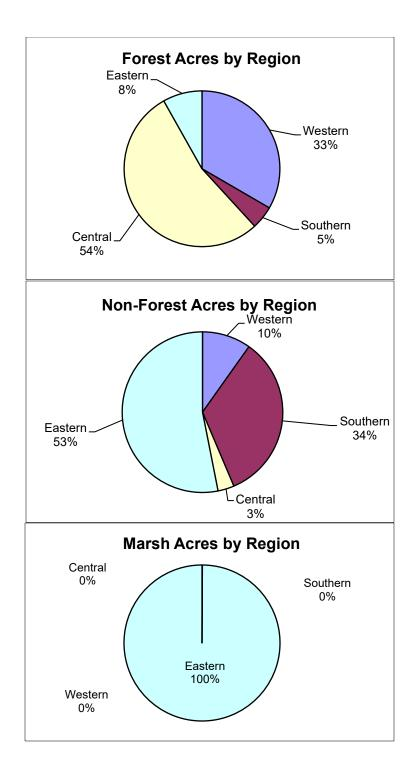
2023	Regional	Statistics
------	----------	-------------------

# Fires	Acres Burned
37	237.9
52	56.3
52	375.2
58	3813.4
	4482.8
	37 52

ACRES BURNED BY REGION				
Region	Forest	Marsh	Non- Forest	Total
Western	232.2	0.0	5.7	237.9
Southern	33.5	3.2	19.6	56.3
Central	373.3	0.0	1.9	375.2
Eastern	56.8	3725.8	30.8	3813.4
Totals	695.8	3729.0	58.0	4482.8







Maryland Forest Service & Cooperators 2023 Prescribed Burns by Region

# Prescribed Fires	Acres Burned
36	548.0
3	28.3
8	148.0
71	8463.7
	9188.0
	Prescribed Fires 36 3

2023 Wildfire Statistics for Wildfire Response by the Department of Natural Resources - Maryland Forest Service

This report does not include all wildfire statistics for the State of Maryland. Statewide statistics are reported by the State Fire Marshal in the Maryland Fire Incident Reporting System (MFIRS)



Wes Moore, Governor Aruna Miller, Lt. Governor



Josh Kurtz, Secretary David Goshorn, Deputy Secretary Paul Pedito, Assistant Secretary



Anne Hairston-Strang, Director/State Forester Chris Robertson, State Fire Supervisor

<u>dnr.maryland.gov</u>

Toll free in Maryland: 877-620-8367 | Out of state call: 410-260-8100 | TTY Users call via the MD Relay 711

The facilities and services of the Maryland Department of Natural Resources are available to all without regard to race, color, religion, sex, sexual orientation, age, national origin or physical or mental disability. This document is available in alternative format upon request.

Publication # DNR 02-011122-298